

Fourth Quarter 2017 Financial Results

Information regarding forward-looking statements



This presentation contain statements that are not historical fact and constitute forward-looking statements within the meaning of the United States Private Securities Litigation Reform Act of 1995. These statements can be identified by words like "believes," "expects," "anticipates," "intends," "plans," "estimates," "may," "will," "would," "could," "should," "potential," "target," "outlook", "depends," "pursue," "goals" or similar expressions, or discussions of our guidance, strategies, plans, goals, initiatives, objectives or intentions. Forward-looking statements are not guarantees of performance. They involve risks, uncertainties and assumptions. Future results may differ materially from those expressed in the forward-looking statements. Forward-looking statements are necessarily based upon various assumptions involving judgments with respect to the future and other risks, including, among others: local, regional, national and international economic, competitive, political, legislative and regulatory conditions and developments; actions by the Mexican Energy Ministry (Secretaría de Energía), the Mexican Energy Regulatory Commission (Comisión Reguladora de Energía), the Mexican Environmental Protection Ministry (Secretaría de Medio Ambiente y Recursos Naturales), Mexican Federal Electricity Commission (Comisión Federal de Electricidad), the California Public Utilities Commission, California State Legislature, Federal Energy Regulatory Commission, U.S. Department of Energy, California Energy Commission, California Air Resources Board, and other regulatory, governmental and environmental bodies in the United States and Mexico; capital market conditions, including the availability of credit and the liquidity of our investments; inflation, interest and exchange rates; the impact of benchmark interest rates on our cost of capital; the timing and success of business development efforts and construction, maintenance and capital projects, including risks inherent in the ability to obtain, and the timing of granting of, permits, licenses, certificates and other authorizations; energy markets, including the timing and extent of changes and volatility in commodity prices; the availability of electric power, natural gas and liquefied natural gas, including disruptions caused by failures in the electric transmission grid, pipeline explosions and equipment failures; weather conditions, natural disasters, catastrophic accidents, and conservation efforts; wars, terrorist attacks and cybersecurity threats; business, regulatory, environmental and legal decisions and requirements; governmental expropriation of assets and title and other property disputes; the inability or determination not to enter into longterm supply and sales agreements; the resolution of litigation; and other uncertainties, all of which are difficult to predict and many of which are beyond the control of the company. These forward-looking statements speak only as of the date hereof, and the company undertakes no obligation to update or revise those forward looking statements whether as a result of new information, future events or otherwise. These risks and uncertainties are further discussed in the draft prospectus that IEnova has filed with the Mexican National Banking and Securities Commission. These reports are also available through the Mexican National Banking and Securities Commission's website, www.cnbv.gob.mx, the website of the Mexican Stock Exchange at www.bmv.com.mx and on the company's website at www.ienova.com.mx.

These forward-looking statements speak only as of the date hereof, and the company undertakes no obligation to update or revise these forecasts or projections or other forward-looking statements, whether as a result of new information, future events or otherwise.

Agenda



- 2017 accomplishments and highlights
- Full-year and fourth-quarter 2017 financial results
- Project status
- New business development
- 2018 Guidance

2017 accomplishments and highlights



Hydrocarbon storage terminals

- In July 2017, IEnova was awarded a 20-year concession by the Port of Veracruz to build and operate a marine terminal for the receipt, storage, and delivery of hydrocarbons (primarily gasoline, diesel, and jet fuel)
- In August 2017, IEnova signed long-term firm capacity contracts with Valero at the marine terminal in the new Port of Veracruz and at two in-land terminals in Puebla and Mexico City
- IEnova will be responsible for the implementation of the projects, including permitting, engineering, procurement, construction, operation, maintenance, financing, and providing services
- Approximately US\$275 million investment for the three terminals
- Commercial operations date: Q4 2018 / 1H 2019



Valero, a *Fortune 50* company, is a manufacturer and marketer of transportation fuels and other petrochemical products based in San Antonio, Texas. With approximately 10,000 employees, its assets include 15 petroleum refineries with a combined throughput capacity of approximately 3.1 million barrels per day and 11 ethanol plants with a combined production capacity of approximately 1.4 billion gallons per year

2017 accomplishments and highlights, continued





Pima Solar

- In March 2017, IEnova executed a 20-year electric supply contract with DeAcero to provide them energy, clean energy certificates, and capacity from a new solar power plant
- IEnova will develop, build, and operate the project
- 110 MW capacity located in Caborca, Sonora
- Approximately US\$115 million investment
- 100% owned by IEnova
- Commercial operations date: Q4 2018

Power Purchase Agreement with San Diego Gas & Electric

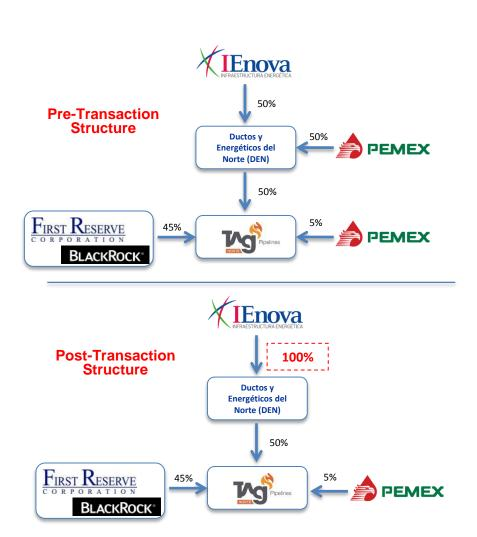
- On November 16, 2017, IEnova executed a 20-year power purchase agreement with San Diego Gas & Electric Company
- The contract will be supplied through a new wind power generation facility
- 108 MW capacity located in the municipality of Tecate in Baja California
- Approximately US\$150 million investment
- The development of this project is subject to the receipt of regulatory approvals and other authorizations
- Estimated COD: Q3 2020

2017 accomplishments and highlights, continued



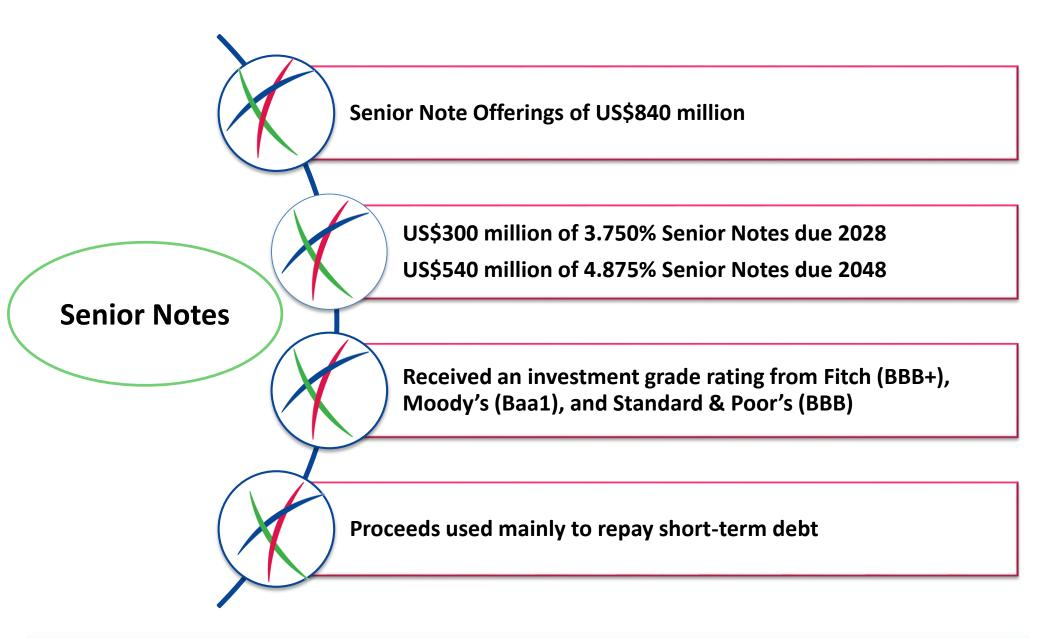
Acquisition of Pemex Transformación Industrial's participation in "Ductos y Energeticos del Norte" ("DEN")

- On October 6, 2017, IEnova announced its acquisition of Pemex Transformación Industrial's participation in DEN
- On November 16, 2017, IEnova acquired DEN
- IEnova increased its indirect participation in the Los Ramones Norte pipeline from 25% to 50%
- Purchase price was US\$547 million
 - US\$258 million cash
 - US\$289 million outstanding debt



2017 accomplishments and highlights, continued





Fourth-quarter 2017 and full year 2017 results



	Three months ended December 31,			Twelve months ended December 31,				
(Unaudited; net profit in millions of dollars, share count in millions, EPS in dollars)	2017		2017 2016		2017		2016	
Adjusted EBITDA ⁽¹⁾	\$	182	\$	161	\$	759	\$	504
Profit (loss) for the period	\$	37	\$	28	\$	354	\$	755
Shares outstanding (weighted average)		1,534		1,479	1,534 1,2		1,236	
Earnings per share (EPS)	\$	0.02	\$	0.02	\$	0.23	\$	0.61

- Full-year 2017 Adjusted EBITDA was up 51% from 2016. The increase of US\$255 million was due to the acquisitions of Gasoductos de Chihuahua, Ventika and Los Ramones Norte, and the start of operations of four pipelines
- Fourth-quarter 2017 Adjusted EBITDA was up 13% from the same period of 2016. The increase of US\$21 million was mainly
 due to the acquisitions of Ventika in December 2016 and Los Ramones Norte in November 2017, higher operational results
 at the Termoeléctrica de Mexicali power plant, and the start of operations of new pipelines. This increase was partially offset
 by operating, administrative and other expenses
- Full-year 2017 profit was US\$418 million, up 135% from US\$178 million in 2016. The increase of US\$240 million was mainly due to the acquisitions of Gasoductos de Chihuahua and Ventika, the start of operations of four pipelines, lower income tax expense, and higher operational results at the Termoeléctrica de Mexicali power plant. This increase was partially offset by exchange rate effects. These figures exclude the non-cash after-tax impairment charges related to the Termoeléctrica de Mexicali power plant and the non-cash gain related to Gasoductos de Chihuahua
- Profit for the fourth quarter of 2017 increased US\$9 million from the same period of 2016. The increase was mainly due to lower income tax expense, higher joint venture profits, and higher operational results at the Termoeléctrica de Mexicali power plant. This increase was partially offset by exchange rate effects and operating, administrative and other expenses

Gas segment pre-tax profit



		e months ended ecember 31,	Twelve months ended December 31,		
(Unaudited; dollars in millions)	2017	7 2016	2017	2016	
Gas segment profit before income tax and share of profits of the joint venture	\$ 11	13 \$ 135	\$ 526	\$ 1,010	

- Full-year 2017 Gas segment profit before income tax and share of profits of joint ventures was US\$526 million, compared with US\$337 million in 2016, excluding the non-cash gain related to Gasoductos de Chihuahua.
 - The increase of US\$190 million is mainly due to the acquisition of Gasoductos de Chihuahua, the start of operations of four pipelines, and higher distribution revenue at Ecogas.
 - This increase was partially offset by lower interest capitalization related to projects under construction and operating, administrative and other expenses.
- Fourth-quarter 2017 Gas segment profit before income tax and share of profits of joint ventures was US\$113 million, compared to US\$135 million in the same period of 2016.
 - The decrease of US\$22 million is mainly due to operating, administrative and other expenses and lower interest capitalization related to projects under construction.

Power segment pre-tax profit



	Three months ended December 31,		Twelve months ended December 31,					
(Unaudited; dollars in millions)	20	2017 2016		2017		2016		
Power segment profit (loss) before income tax and share of profits of the joint venture	\$	-	\$	(1)	\$	21	\$	(1)

- Full-year 2017 Power segment profit before income tax and share of profits of joint ventures was US\$21 million
- Fourth-quarter 2017 Power segment loss before income tax and share of profits of joint ventures was US\$0.2 million
- The increase is mainly from the Ventika wind power generation facility, acquired on December 14, 2016

Project updates



Project	CapEx (USD, millions)	Target COD ¹	Contract Term	Update
Wholly-owned projects				
Pima Solar	\$115	Q4 2018	20 years	Under construction
Rumorosa Solar	\$50	Q2 2019	15 and 20 years	Under construction
Veracruz marine storage terminal	\$155	Q4 2018	10 years*	 Engineering and procurement activities in progress
Mexico City & Puebla in- land storage terminals	\$120	1H 2019	10 years*	 Engineering and procurement activities in progress
ESJ II**	\$150	Q3 2020	20 years	Approvals in progress
Joint venture projects				
Texas – Tuxpan (Marine pipeline)	\$2,100	Q4 2018	25 years	Under construction
Tepezalá II Solar	\$100	Q2 2019	15 and 20 years	Under construction

⁽¹⁾ Commercial Operations Date

^{*} With potential extension to 20 years

^{**} May be developed under a joint venture

New Business Development



Liquids

Storage terminals

Renewables

Bi-lateral contracts with industrial customers

Transmission

- SENER bid process
- CFE bid process

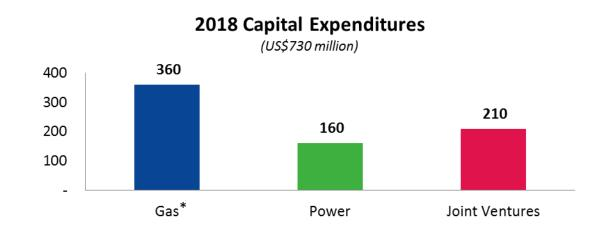
Natural Gas

ECA Liquefaction

2018 EBITDA guidance and CapEx plan



Guidance			
(USD, millions)	<u>Low</u>		<u>High</u>
2018 Adjusted EBITDA	805	-	845
Guidance range includes the following assumptions:			
Gas segment	614	-	626
Power segment	81	-	91
Corporate	0	-	1
Joint Ventures Adjusted EBITDA	110	-	127



^{*} Gas CapEx includes the liquids terminals

Summary



- Accomplished 2017 financial goals: Adjusted EBITDA within high end of guidance
- Expected progress in construction activities with more projects commencing operations this year
- Continued strength in operations
- Delivering strong growth:
 - 2017 results 51% above 2016 results
 - Continued growth in 2018 and beyond from contracted projects
- Focused on executing our growth strategy by expanding and diversifying our portfolio

